

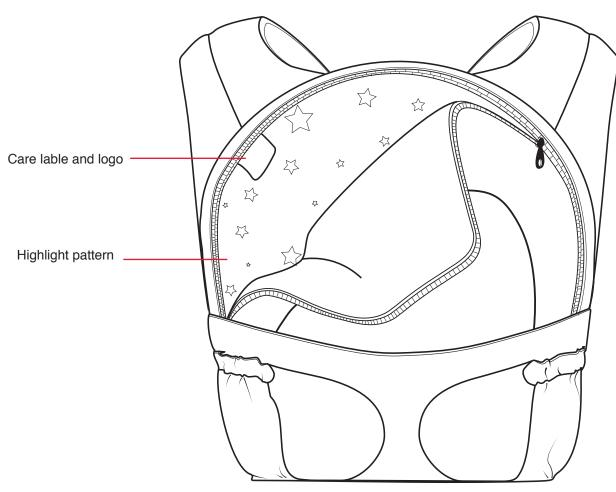
Season: Fall 2016	Buddy Bag	IDDE.301 Junior ID Studio I
Proto #: Final	Designer: Autumn Hausthor	Revision Date: November 30, 2016
Exterior Views		
Adjustable buttons	Facial features	ckets

Proto #: Final

Designer: Autumn Hausthor

Revision Date: November 30, 2016

## **Interior Views**



Buddy Bag

IDDE.301 Junior ID Studio I

Proto #: Final

Designer: Autumn Hausthor

Revision Date: November 30, 2016

# **Bill of Materials**

Item/Desc.	Content	Placement	Supplier	Width/Weight/Size	Finish	Qty
Gray fleece	20% wool/80% rayon	back, bottom, straps, front pocket	JoAnn's fabric			2 yards
Wight fleece	20% wool/80% rayon	front panel, hand pockets, hip strap cover	JoAnn's fabric			1 yards
White muslin	100% cotton	interior of straps	JoAnn's fabric			.5 yards
Star material	100% cotton	shoulder strap covers, eyes, inside	JoAnn's fabric		screen printed stars	1.5 yards
Blue Piping	100% cotton	seam line of bag and back/straps	JoAnn's fabric	5in		1 yards
Blue bias tape	100% cotton	interior seams	JoAnn's fabric	5, 4 folds		1 yards
Blue zipper	plastic, 100% nylon	top opening	JoAnn's fabric	22in		1 yards
Snaps	black bras	end of straps	JoAnn's fabric	diameter .75in		6 bottom , 2 top snaps
Elastic	polyester and rubber elastic	buckle straps	JoAnn's fabric	1in	ends dipped in silicon	1 yards
Buckle	plastic	connecting hip and shoulder straps	JoAnn's fabric	for 1in straps		2
Foam	polyurethane	back and straps	JoAnn's fabric	1in		

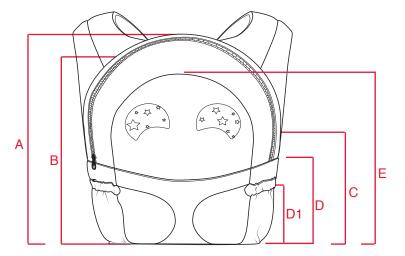
Proto #: Final

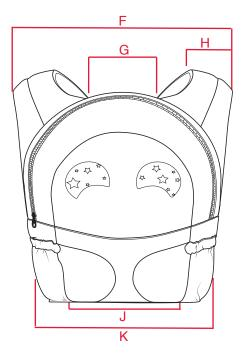
Designer: Autumn Hausthor

Revision Date: November 30, 2016

# Measurements

Code	Measurement	Tol (+/-)	Size
A	Overall Height	.5in	18in
В	Height of the bag	.5in	15in
С	Height to the eye	.5in	9in
D	Height of the pocket	.25in	6.5in
D1	Height of the side pocket	.25in	5in
E	Height front panel	.5in	12in
F	Overall Width	.5in	14in
G	Width between shoulder traps	.25in	4in
н	shoulder traps top Width	.25in	3.5in
I	Hand pocket Width	.25in	3in
J	Front panel Width	.25in	8in
К	bottom Width	.5in	10in
L	Height of front pocket	.5in	4.5in
М	With of the zipper	.25in	.75in
N	With bettwen zipper and back	.25in	1.5in
0	Height to beginning of strap	.25in	9in



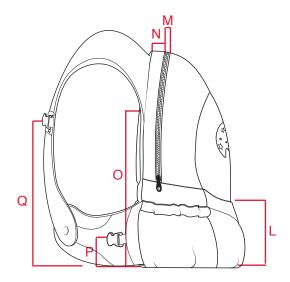


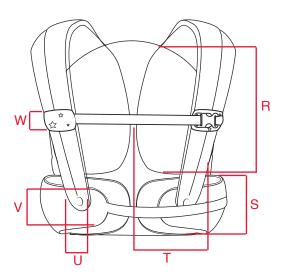
Proto #: Final

Designer: Autumn Hausthor

Revision Date: November 30, 2016

Code	Measurement	Tol (+/-)	Size
Р	Height to hip buckle	.5in	2.5in
Q	Height to chest buckle	.5in	9in
R	Height of back pad	.25in	8.5in
S	Height of lower hip pad	.25in	4in
Т	width of back pad	.25in	5in
U	Bottom width of shoulder strap	.25in	3in
V	V end width of hip pad		3.5 in
W	Width of strap cover	.25in	3.5in





Buddy Bag

IDDE.301 Junior ID Studio I

Proto #: Final

Designer: Autumn Hausthor

Revision Date: November 30, 2016

# **Construction Details**

\*SPI is 5 unless otherwise designated \*\*Seam Allowance is .5" unless otherwise designated

	Operation-Straps	Description	SPI	Seam Allowance	Special Instructions
Α	Buckle	ong buckle to the interior of right strap of grey			box stitch
В	covering strap	over buckle			
С	white cotton	sew inside of strap and flip			
D	Stuffing	stuff the strap and sew close, add quilting stitch			
Ε	Back	sew to the interior of back panel			
F	Piping	close to the seam			

	Operation-lumbar strap	Description	SPI	Seam Allowance	Special Instructions
Α	Buckle	ong buckle to the interior of right strap of grey			box stitch
В	covering strap	over buckle			
С	white cotton	sew inside of strap and flip			
D	Stuffing	stuff the strap and sew close, add quilting stitch			
Ε	Back	sew to the interior of back panel			
Ε	Piping	close to the seam			

	Operation-Outer	Description	SPI	Seam Allowance	Special Instructions
Α	Elastic	white felt hand pockets, folded the top over			reinforce stitches
В	Front pocket	top decorative stitch			
С	Side hand pockets	sew half circle			
D	stairs eye	sew onto front panel			
Ε	Front panel + pockets	sew sides under the hand pockets, sew bottoms			sew in from the front pocket .5in
Ε	Zipper	sew zipper to both top panels			

### Season: Fall 2016

Buddy Bag

Proto #: Final

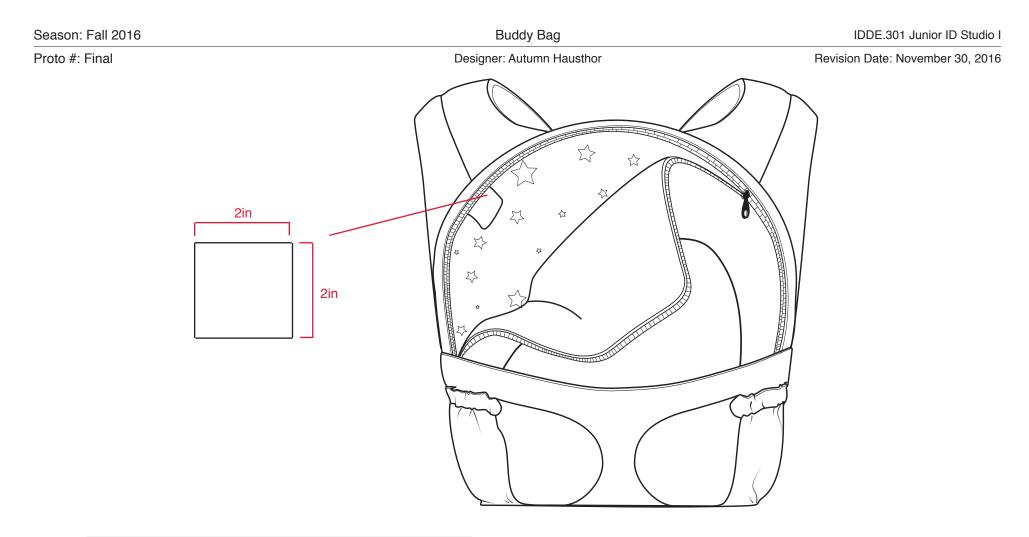
Designer: Autumn Hausthor

Revision Date: November 30, 2016

	Operation-Outer	Description	SPI	Seam Allowance	Special Instructions
G	Top + front	sew together, add bas to cover seams			
Н	Back to front	sew together, add bas to cover seams			
Ι	Bottom	sew together, add bas to cover seams			

### **Colorway Summary**

Colorway	Outer Fabric	Outer Fabric	Highlight Fabric	Hardware	Zippers	Thread
1	gray	white	blue with gold stars	black	blue and white	blue
2	black	gray	black with gold stars	black	gray with white	gold



### **Care Label Information**

Material: nilon Print method: woven Size: 2 in by 2 in

#### **Care Instructions:**

mashine washable

#### **Brand Label Information**

Material: nilon Print method: woven Size:2in by 2in

### Construction Instructions:

Reverse side of care lable sewn in to seam